SKT 240



Capsule Thyristor

Line Thyristor

SKT 240

Features

- Hermetic metal case with ceramic insulator
- Capsule package for double sided cooling
- Shallow design with single sided cooling
- · International standard case
- Off-state and reverse voltages up to1800 V

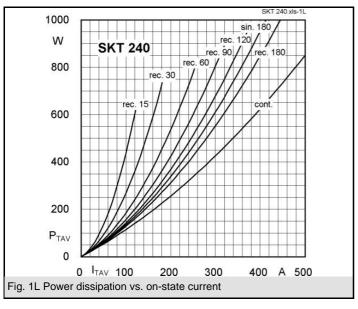
Typical Applications

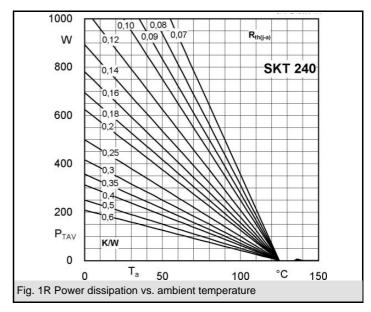
- DC motor control (e. g. for machine tools)
- Controlled rectifiers
 (e. g. for battery charging)
- AC controllers
 - (e. g. for temperature control)
- Recommended snubber network e. g. for $V_{VRMS} \le 400 \text{ V}$: R = 33 $\Omega/32$ W, C = 0,47 μF

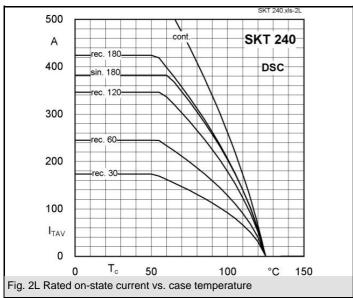
V _{RSM}	V_{RRM}, V_{DRM}	I _{TRMS} = 600 A (maximum value for continuous operation)		
V	V	I _{TAV} = 240 A (sin. 180; DSC; T _c = 93 °C)		
500	400	SKT 240/04E		
900	800	SKT 240/08E		
1300	1200	SKT 240/12E		
1500	1400	SKT 240/14E		
1700	1600	SKT 240/16E		
1900	1800	SKT 240/18E		

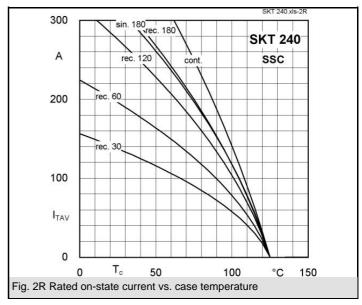
Symbol	Conditions	Values	Units
I _{TAV}	sin. 180; T _c = 100 (85) °C;	204 (282)	Α
I _D	2 x P8/180; T _a = 45 °C; B2 / B6	275 / 390	Α
_	2 x P8/180F; T _a = 35 °C; B2 / B6	540 /750	Α
I _{RMS}	2 x P8/180; T _a = 45 °C; W1C	300	Α
I _{TSM}	T _{vi} = 25 °C; 10 ms	5000	Α
	T _{vi} = 125 °C; 10 ms	4500	Α
i²t	T _{vj} = 25 °C; 8,3 10 ms	125000	A²s
	T _{vj} = 125 °C; 8,3 10 ms	101000	A²s
V _T	T _{vi} = 25 °C; I _T = 1000 A	max. 2,3	V
$V_{T(TO)}$	T _{vi} = 125 °C	max. 1	V
r _T	$T_{vj} = 125 ^{\circ}\text{C}$	max. 1,4	mΩ
$I_{DD}; I_{RD}$	$T_{vj} = 125 ^{\circ}C; V_{RD} = V_{RRM}; V_{DD} = V_{DRM}$	max. 40	mA
t _{gd}	T_{vj} = 25 °C; I_{G} = 1 A; di_{G}/dt = 1 A/ μ s	1	μs
t _{gr}	$V_{\rm D} = 0.67 * V_{\rm DRM}$	2	μs
(di/dt) _{cr}	T _{vi} = 125 °C	max. 125	A/µs
(dv/dt) _{cr}	$T_{vi}^{3} = 125 ^{\circ}\text{C}$	max. 1000	V/µs
t_q	$T_{vj} = 125 ^{\circ}\text{C}$,	50 150	μs
IH	$T_{vj} = 25 ^{\circ}\text{C}$; typ. / max.	150 / 400	mA
I_L	T_{vj} = 25 °C; typ. / max.	300 / 1000	mA
V _{GT}	T _{vj} = 25 °C; d.c.	min. 2	V
I _{GT}	$T_{vj} = 25 ^{\circ}\text{C}; \text{d.c.}$	min. 150	mA
V_{GD}	$T_{vj} = 125 ^{\circ}\text{C}; \text{ d.c.}$	max. 0,25	V
I_{GD}	$T_{vj} = 125 ^{\circ}\text{C}; \text{d.c.}$	max. 10	mA
R _{th(j-c)}	cont.; DSC	0,07	K/W
R _{th(j-c)}	sin. 180; DSC / SSC	0,072 / 0,151	K/W
R _{th(j-c)}	rec. 120; DSC / SSC	0,08 / 0,168	K/W
$R_{th(c-s)}$	DSC / SSC	0,02 / 0,04	K/W
T_{vj}		- 40 + 125	°C
T_{stg}		- 40 + 130	°C
V _{isol}		-	V~
F	mounting force	4 5	kN
а			m/s²
m	approx.	55	g
Case		B 8	

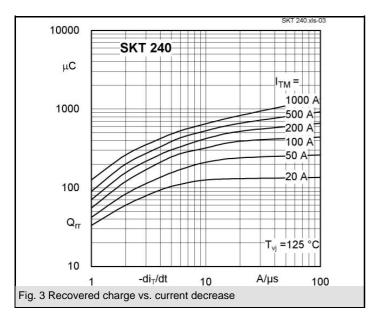


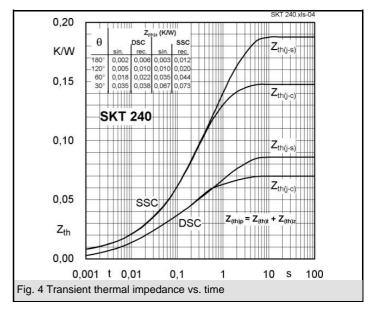




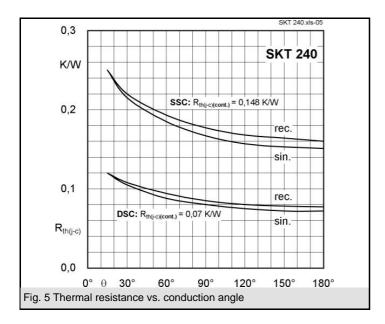


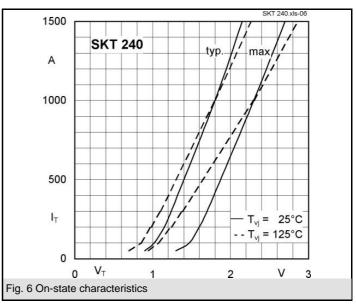


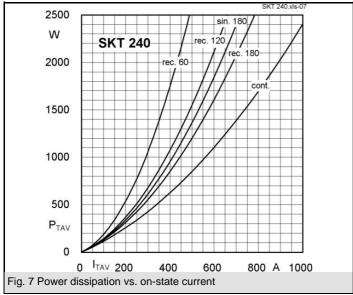


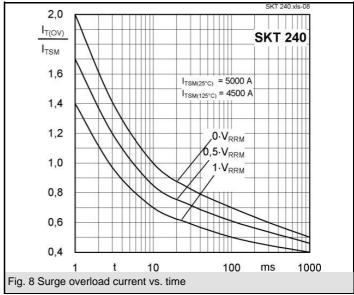


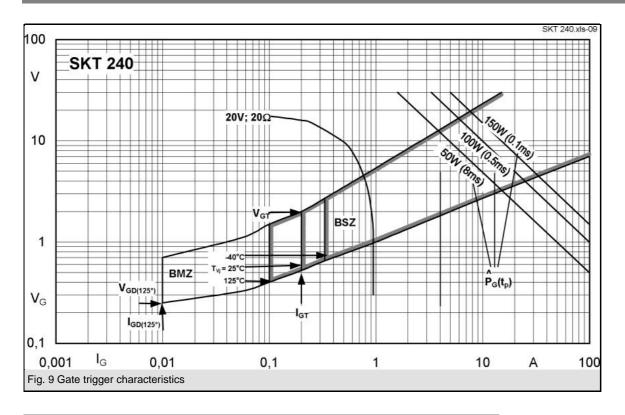
SKT 240

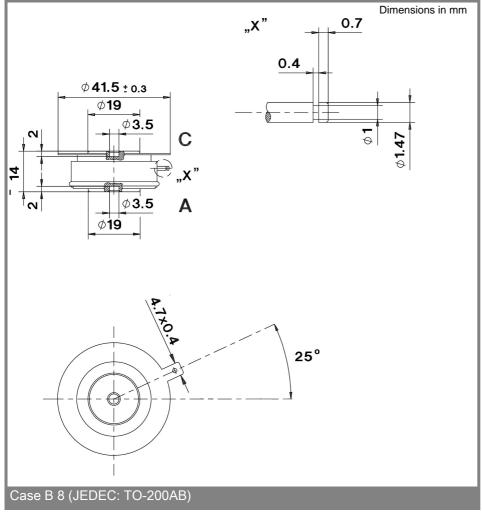


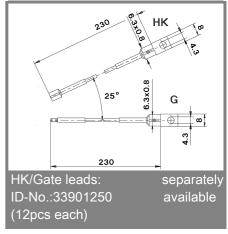












This technical information specifies semiconductor devices but promises no characteristics. No warranty or guarantee expressed or implied is made regarding delivery, performance or suitability.